
PLAYBILL





One map with good directions every little step you take... One map to make connections every click that you make!





THE CAST

- Deanna Nield, IT Admin Assistant III
- Tiffany Yost, Program Coordinator of Instruction & Student Services
- Rob Bouck, Media Maintenance Technician
- Lyudmyla Orekhova, Budget Analyst
- Herman Calzadillas, Employment Solutions Manager
- Our mentor: Stephanie Coxon



OUR CLIENT

LAURIE FRANKLIN – DEAN OF ENROLLMENT and STUDENT FINANCIAL SERVICES



"I'm a local girl, a girl from Hawaii, completely isolated from the 'American' life who always thought I would go back home."

 Laurie Franklin reflecting on her college experience.



LAURIE'S STORY



...from Hilo, Hawaii



...serving students is her passion



...family is everything....



...self-professed nerd



...Go Beavers!



...never stop learning

LAURIE'S LAMENTS

Signage

Outreach

The Student Experience

...Signage is not something that I directly oversee but it impacts my area of serving students.. – Laurie Franklin in discussing her pain points with team.



PROBLEM STATEMENT



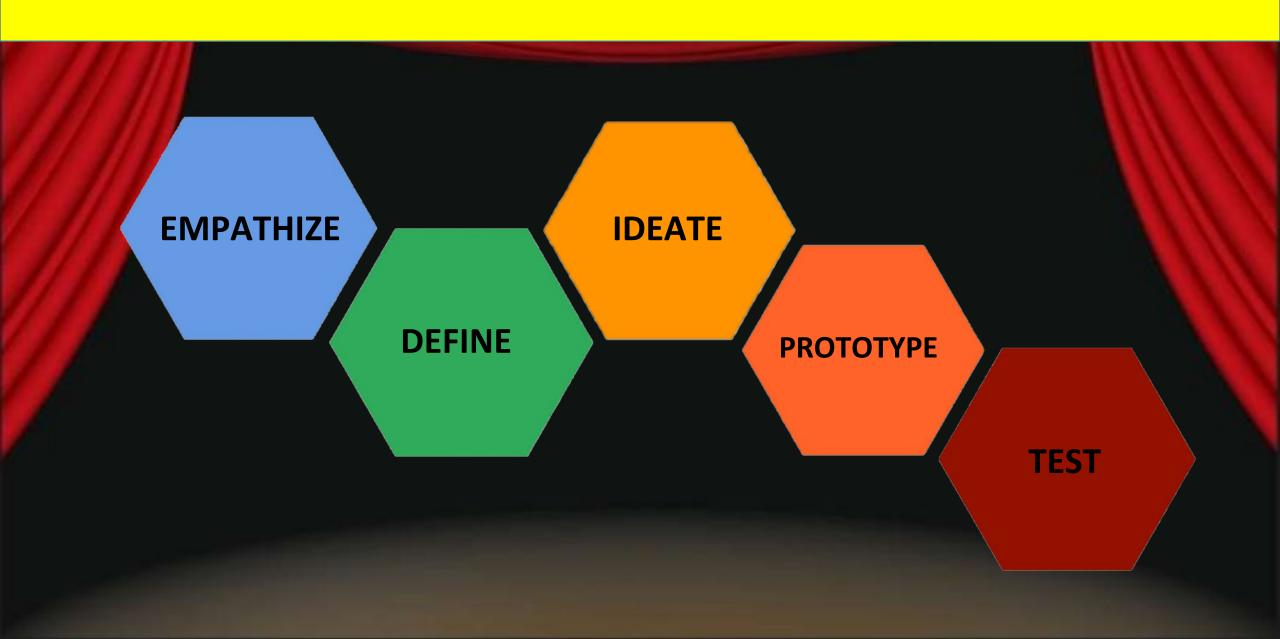
- The outdated interactive map posted on the EvCC website
- The visually unappealing layout of the physical map
- The lack of continuity in directories and directory placement from building to building
- The vague physical signage placed throughout campus and on buildings

 The mixture of verbiage used throughout campus (i.e. Admissions/Enrollment Services)

PROJECT SCOPE

Team A Chorus Line will design/redesign various tools for campus navigation with the objective of reducing student run-around and the stress experienced by students in finding key departments vital to successful enrollment.

PROCESS



ROADBLOCKS & CHALLENGES


- Initial scope too broad
- Funding for physical signage
- Limited time and resources for the scope of project



CAMPUS NAVIGATION – THE STUDENT EXPERIENCE

Our Group Looked at...

- Existing Google Map on website
- Physical Printable Maps
- Campus Wayfinders, Maps and Directory
- Internal building signage



CURRENT EVCC CAMPUS MAPS



Where to Park

Need a parking spot? This map highlights the various parking areas on campus. All parking on campus requires a permit. Special event guest passes can be mailed to you by certain EvCC departments. For more information about permits, go to EverettCC.edu/Parking

Visiting?

Short-term parking (2 hours or less) is available in Lot B. A permit may be purchased from the Pay & Park machines located in Lot B. An all-day pass may be purchased from the Pay & Park machines located in Lot J (Tower Street) and Lot E (10th Street). The Pay & Park machines in these lots use exact change, coins or dollar bills. The all-day pass allows visitors to park in all unmarked (student) stalls. Parking can also be purchased from the Cashiers Office located in Parks Student Union.

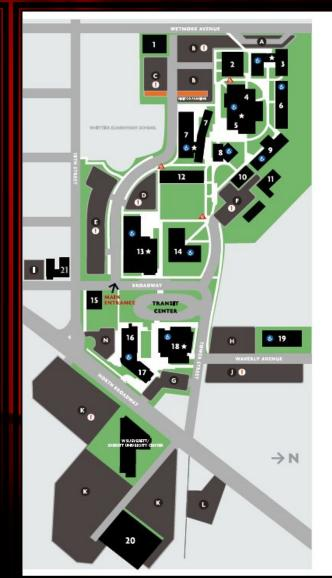


Buildings

RAINING & EDUCATION	IG 21
	- 2
BAKER HALL	6
ARLY LEARNING CENTER	19
ACILITIES/MAINTENANCE	11
	18
TIMESS CENTER	10
SLACIER HALL	10
GRAY WOLF HALL	7
NDEX HALL	12
ONFERENCE CENTER	8
IBERTY HALL	16
	ADVANCED MANUFACTURIN TRAINING & EDUCATION TAKER HALL THE STANDARD THE STANDA

LMC	LIBRARY/MEDIA CENTER	4	
MON	MONTE CRISTO HALL	9	
NBI	NIPPON BUSINESS INSTITUTE JAPANESE CULTURAL CENTER	1	
OLY	OLYMPUS HALL	3	
PSU	PARKS STUDENT UNION	5	
RAI	RAINIER HALL	2	
SHK	SHUKSAN HALL	14	
CDR	STUDENT HOUSING CEDAR HALL	15	
MVH	STUDENT HOUSING MOUNTAIN VIEW	21	
WHI	WHITEHORSE HALL	13	

EMERGENCY ASSEMBLY AREA PAY & PARK MACHINE **Quick Find**



Qu	iick Find	
ADA	AISSION / REGISTRATION	5
вос	KSTORE	5
	HIER	5
		- 33
FINA	ANCIAL AID	5
HUA	AAN RESOURCES	3
LIBR	ARY	4
PPE	SIDENT'S OFFICE	3
		- 3
	MUNITY HEALTH CENTER SNOHOMISH COUNTY	17
TEST	TING CENTER	10
Bu	ildings	
AMT	ADVANCED MANUFACTURING	
	TRAINING & EDUCATION CENTER (AMTEC)	20
BAK	BAKER HALL	6
ELC	EARLY LEARNING CENTER	19
FAC	FACILITIES/MAINTENANCE	11
HT	WALT PRICE STUDENT FITNESS CENTER	18
GLA	GLACIER HALL	10
GWH	GRAY WOLF HALL	7
IND	INDEX HALL	12
JKC	HENRY M. JACKSON	
100	CONFERENCE CENTER	8
LBH	LIBERTY HALL LIBRARY	16
MON	MONTE CRISTO HALL	9
NBI	NIPPON BUSINESS INSTITUTE	,
PED	JAPANESE CULTURAL CENTER	1
OLY	OLYMPUS HALL	3
PSU	PARKS STUDENT UNION	5
RAI	RAINIER HALL	2
SHK	SHUKSAN HALL	14
CDR	STUDENT HOUSING	
	CEDAR HALL	15
MVH	STUDENT HOUSING	
	MOUNTAIN VIEW HALL	21
WH	WHITEHORSE HALL	13
Par	king*	
	PERMIT PARKING	
	- PARKING LOTS A-N	

VISITOR PARKING

GENDER-NEUTRAL RESTROOMS

NOT AN ADA ACCESSIBLE AREA EMERGENCY ASSEMBLY AREA

FOR CAMPUS SAFETY CALL: 425-388-9990

ADA RESTROOMS AVAILABLE INSIDE

PARAGING ON CAMPUS ES BY EVEC PERMIT ONLY. DAILY PERMITS ARE AWAILABLE AT THE CASHERS OFFICE OR AT

GENDER-NEUTRAL RESTROOMS ADA RESTROOMS AVAILABLE INSIDE NOT AN ADA ACCESSIBLE ROUTE

STUDENT PARKING STAFF PARKING STAFF/STUDENT PARKING DISABILITY PARKING PAY VISITOR PARKING CARPOOL PARKING HYBRID PARKING ELECTRIC CHARGING

ADMISSION/REGISTRATION	
BOOKSTORE	. 4
CASHIER	
FINANCIAL AID	
HUMAN RESOURCES	3
LIBRARY/MEDIA	4
PRESIDENTS OFFICE	3
COMMUNITY HEALTH CENTER	1
TESTING CENTER	1


FOR CAMPUS SAFETY CALL: 425-388-9990

WHAT OTHERS ARE DOING:

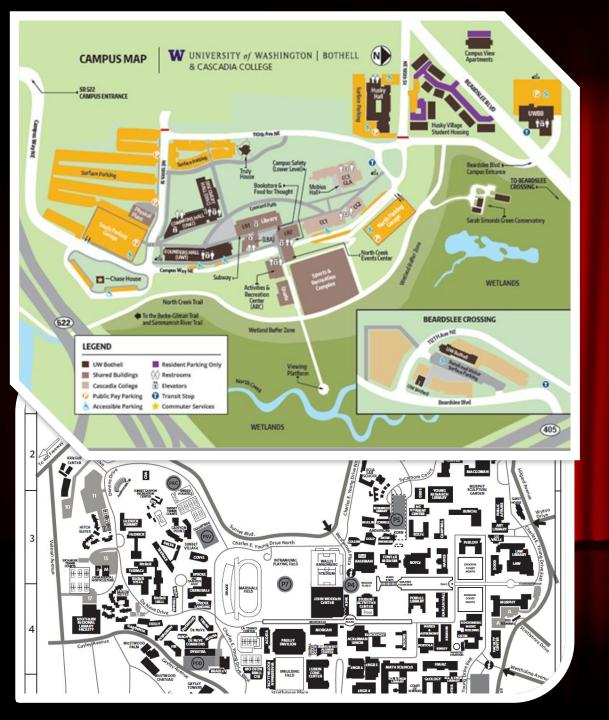
Maps from other colleges as compared to our current map

Examples: John Hopkins School of Nursing, UW & Cascadia, Edmonds Community College





JOHNS HOPKINS



CAMPUS BUILDING	Grld	Delivery Address*
Ackerman Student Union	E4	308 Westwood Plaza
Acosta Training Center	D4	410 Charles E. Young Dr. West
Amphitheater	B2	The state of the s
Anderson School of Management		
Collins Executive Education Center	B	110 Westwood Plaza
Cornell Halt		
Entrepreneurs Hall	B	110 Westwood Plaza
Korn Convocation Hall	B	110 Westwood Plaza
Gold Hall	B	110 Westwood Plaza
Mullin Management Commons	E3	110 Westwood Plaza
Rosenfeld Library	B	110 Westwood Plaza
Ashe Center	E4	221 Westwood Plaza
Biomedical Cyclotron	E6	780 Westwood Plaza
Biomodical Sciences Research Bide (RSRR)	F5	615 Charles F. Young Dr. South
Boelter Hall (Engineering II & III)	E5	S80 Portola Plaza
Botany Bido.	F5	
Bover Hall	F5	
Bradley International Hall	C4	417 Charles E. Young Dr. West
Brain Mapping	E5	
Brain Research Institute (BRI)	E6	670 Charles E. Young Dr. South
Broad Art Center	F7	240 Charles E. Young Dr. North
Browton Plaza		
Bunche Hall		
Campbell Hall	F3	335 Portola Plaza
Campus Services Bidg.	D5	741 Charles E. Young Dr. Soutt
Canyon Point (Sunset Village)	- 3	200 DeNeve Dr.
Capital Programs Bidg.	D8	1060 Voteran Ave.
Carnesale Commun		THE Physics P. Green Pt. 184-18

196th Street SW

6 2 12

CAMPUS BUILDING. Grid Delivery Address* Molecular Sciences Bidg. .609 Charles E. Young Dr. East Morgan Intercollegiate Athletics Center. .325 Westwood Plaza Morfon Medical Bidg (MP200). .200 Medical Plaza Neuroscience Research Bldg. North Campus Student Center 295 Charles E. Young Dr. North Northwest Campus Auditorium 200 DeNeye Dr. Occupational Health Facility _67-120 Center for Health Sciences Ornamental Horticulture Bldg "J" ___267 DeNeve Dt. Orthopaed

Opponhe Ostin Music Pauley Pay Perioff Hall Physics & A Plant Growt Police Static Portola Plaza Powell Libra Public Affair Reed Neuro Rehabilitati Resnick No

New Students Start Here (Lynnwood Hall, Information desk) **EDMONDS COMMUNI** 16

On Campus Eats

ollege Café (BRI 105 riton Espresso

200th Street SW

- Security phone
- Parking for people with disabilities
- Community Transit Center Motorcycle Parking
- All Gender Restrooms
- 202th Street SW

- Student Parking Staff Parking
- Carpool and Visitor Parking Event Lot K
- Construction Zone

Triton Way | 204th Street SW

Alderwood Hall (ALD) Computer Labs Faculty Offices

Humanities and Social Sciences Division Science, Technology, Engineering, and Mathema (STEM) Division

2 Brier Hall (BRI)

Bookstore Center for Student Cultural Diversity and Inclusion Center for Student Engager and Leadership College Café Culinary Arts Department Food Pantry Lactation Roon The Brier Grill Triton Student Center

3 Campus Community Fa

4 Cedar Building (CDR)
Central Receiving

5 Center for Families (CF Child Care Cooperative Preschool

Parent Education Classes 6 Clearview Building (CL

Human Resources

Firdale Hall (FIR) Classrooms Horticulture Office

B Gateway Hall (GWY)

College Foundation I-CATCH (Creating Access to Careers in Health Care) Marketing and Public Information Next Steps Program Office of the President

Science Lab

Services for Students with Disabilities

esting and Assessment Services

TRIO Student Support Services

(HGH)

10 Indoor Hitting Facility (IHF)

(MLT) Career Action Center Student Apartments Counseling and Resource Center Print and Mail Center

24 Triton Field (PLY)

25 Woodway Hall (WWY) Faculty Offices Nursing and Allied Health

Safety, Security, and Emergency

Get the latest info about our campus, ways to get here, and where to park at edcc.edu/campus.

PHYSICAL MAP RECOMMENDATIONS

Version 1

Parking Get Started PARKING ON CAMPUS IS BY EVCC PERMIT ONLY. STUDENT PARKING Locs D. E. H. J. N. STAFF PARKING LOINA, B. D. F. C. STAFF/STUDENT HYBR D PARKING STATION. GENDER-NEUTRAL RESTRICOMS ADA RESERVOME AVAILABLE INSIDE NOT AN AGA ACCESSIBLE ROUTE **EMERGENCY** ASSEMBLY AREA PAY & PARK MACHINE

PAY VISTOR PARKING

ELECTRIC CHARGING

Entrances & Exits

Where to Park

This map highlights the various parking areas on campus. All parking on campus requires a permit. Special event guest passes can be mailed to you by certain EvCC departments. For more information about permits go to EverettCC.edu/Parking

Visiting?

Short-term parking (2 hours or less) is available in Lot B. Short and FAC long term permits may be purchased from Pay & Park machines. The Pay & Park machines use exact change, coins or dollar bills, and credit cards. The all-day pass allows visitors to park in all GLA - GLACER HALL unmarked (student) stalls. Permits can also be purchased from the Cashiere Office Incated in Darks Student Hainn



Buildings

ADVANCED MANUFACTURING TRAINING & EDUCATION CENTER

- BAKER HALL

ELC - EARLY LEARNING CENTER

- FACILITIES/MAINTENANCE

WALT PRICE STUDENT RETNESS CENTER

GWH - GRAY WOLFHALL

IND - INDEX HALL

- HENRY M. LACKSON CONFERENCE CONTER

LBH - LIBERTY HALL

- MONTE CRISTO HALL

- NIPPON BUSINESS INSTITUTE JAPANESE CULTURAL CENTER

OLY - OLYMPUS HALL

PSU - PARKS STUDENT UNION

RAI - RAINIER HALL

SHK - SHUKSAN HALL

CDR - STUDENT HOUSING CEDAR HALL

MWH - STUDENT HOUSING MOUNTAIN VIEW

WHI - WHITEHORSE HALL

Quick Find

ADMISSION/REGISTRATION - PSU

BOOKSTORE - PSU

CASHIER - PSU

FINANCIAL AID - PSU

HUMAN RESOURCES - OLY LIBRARY/MEDIA - PSU

PRESIDENTS OFFICE - CLY

HEALTH CONTER - LIBH

TESTING CENTER - GLA

FOR CAMPUS SAFETY CALL : 425-388-9990

Buildings

AMT ADVANCED MANUFACTURING TRAINING & EDUCATION

BAK BAKER HALL

ELC EARLY LEARNING CENTER.

FAC FACILITIES/MAINTENANCE

FIT WALT PRICE STUDENT FITNESS CENTER

GLA GLACIER HALL

GWH GRAY WOLF HALL

IND INDEX HALL

JKC HENRY M. JACKSON CONFERENCE CENTER

LIBH LIBERTY HALL

MON MONTE CRISTO HALL

NBI NIPPON BUSINESS INSTITUTE JAPANESE CULTURAL CENTER

OLY OLYMPUS HALL

FSU PARKS STUDENT UNION

RAI RAINER HALL

SHK SHUKSAN HALL

CDR STUDENT HOUSING

CEDAR HALL

MVH STUDENT HOUSING MOUNTAIN VIEW

WHI WHITEHORSE HALL

GENDER PREUTPAL

ABA RESTROOMS

ACCUPANT BOLDE

IMPROINCY

TAIN'S TARK MACHINE

Entrances & Exits

Parking

Welcome

Got Started

PARKING ON CAMPUS IS EARLY PROVIETS ARE WAILABLE A THE CASHING OFFICE OR KE EDIC NUTED MY & MAKESTATIONS.

> STUDENT PARKING Lots D. E.H. J. N. STAFF/STUDENT

PERMUTE RAPPORTS MY VISITOR PARKING

CARPOOL PARKING

HYBRID PARKING LOTE B, N SLECTRIC CHARGING

This map highlights the various parking areas on sampus. Aliparking on compos requires a permit. Special event guest passes can be mailed to you by cartain EvCC departments. For more information about permits go to Everet#CC.edu/Parking

0

Version 2

Short-form parking (2 hours or less) is available in Lot B. A permit may be purchased from the Pay & Park machines located in Lot B. An all-day pass may be purchased from the Pay & Park machines located in Lat J (Tower Street) and Lot E (10th Street). The Pay & Park machines in these lats use exact change coins or dollar bills. The all-day pass allows visitors to park in all unmarked (student) stalls. Parking carrialso be purchased from the Cashiers Office located in Parks Student Union



DOG CAMPBIE SASSTY CALL 425-388-9990

Drest Comment, Calver does not decrease on the beautifuse, color edigosopheted, as mustal states, yould constance, greater electry or expression restands on the beautifuse, greater information and operations.

PROPOSED KIOSK MAP INDEX

EvCC Campus Map Index	
Evec campus Map maex	Monte Cristo Hall (MON)
	Conference Services and Room RentlRm109B—425-388-9315
	Diversity & Equity CenterRm221—425-388-9306
Adv. Manufacturing Trng. & Educ. Cntr. (AMTEC)	EvCC Custodial ServicesRm124—425-388-9512
Address: 909 N Broadway Ave	MESARm204—425-388-9429
Everett, WA 98201425-388-9570	TRIO Student Support ServicesRm210—425-388-9365
A	Mountain View - Std. Housing (MVH)425-259-8945
Aviation Maintenance Technology (AMT)	LEAVE CONTRACTOR OF THE SECOND CONTRACTOR OF T
Address: 9711 32nd Place West., Building C-80. Paine Field, Everett, WA 98204425-388-9533	Nippon Business Inst. & Japanese Cult. Center (NBI)
	Nishiyama GardenOutside—425-388-9195
Baker Hall (BAK)	Tea Room
Baker TheaterRm120—425-388-9501	
Tutoring CenterRm112/113—425-388-9356	North County at Weston High School (WTH)
Veterans Resource CenterRm204—425-388-9277	Address: 4407 172nd St NE,
	Arlington, WA 98223425-267-0150
Cedar Hall - Student Housing (CDH)425-259-8945	272 (8)
	Olympus Hall (OLY)
Corporate & Continuing Education Center (CCEC)	Budget and Accounting ServicesRm101
Address: 2333 Seaway Blvd, Everett, WA 98203425-267-0150	Business & Applied Technology DivRm135-425-388-9243
	College AdvancementRm208—425-388-9330
Early Learning Center (ELC) 425-388-9121	Diversity and Equity OfficeRm200—425-388-9973
per company of the second state of the second secon	Human ResourcesRm116—425-388-9229
East County Campus425-259-8732	Job CenterRm223—425-388-9489
Address: Lake Tye Building	Open Computer LabsRm127, 129, 130
14090 Fryelands Blvd. SE, Suite 283, Monroe, WA 98272	President's OfficeRm203—425-388-9572
Annual Control of the	Title IX ReportsRm111—425-388-9271
Facilities & Maintenance (FAC). 425-388-9512	Parks Student Union Building (PSU)
MANUFACTURE AND RESPONSE AND ADDRESS OF THE PARTY OF THE	
Glacier Hall_(GLA)	Bargreen's CoffeeRm229
Office of Logistics/Shipp & RecvRm103-425-388-9362	Bookstore
Testing CenterRm109—425-388-9288	Campus Safety & SecurityRm226—425-388-9990
THE STATE OF THE PROPERTY OF T	Cashier's Office
Gray Wolf Hall (GWH)	Center for Disabilities - Testing SrvRm267—425-388-9272
Communication/Social ScienRm320—425-388-9387	Center for Disability Services
eLearningRm231B—425-388-9027	Counseling and Student SuccessRm201—425-388-9263 Diversity and Equity CenterRm201—425-388-9306
International EducationNorth Wing-425-388-9980	Enrollment ServicesRm201—425-388-9219
Office of Instruction & Std. ServRm249	Financial Aid
Writing CenterRm150—425-388-9406	Library Media CenterGround floor—425-388-9353
Henry M. Jackson Conference Center (JKC)	Media ServicesRm258—425-388-9350
Scoop roomRm101—425-388-9315	Outreach & High School ProgramsRm201—425-388-9073
Senate room	Parks Café & GrillRm220
Wilderness Auditorium	Pride CenterRm221B
125 300 3313	Russell Day GalleryRm242
Liberty Hall (LBH)	Student LIFERm209—425-388-9561
Health Professions Service CenterRm251—425-388-9461	Welcome CenterRm274—425-259-8888
Health Sciences Division425-388-9142	Work first
Public Safety Programs Rm262—425-388-9591	Worker RetrainingRm201—425-259-8755

.Rm262-425-388-9591

Workforce Funding.

Public Safety Programs..

Rainier Hall (RAI)

Advising	Rm104—425-388-9339
BRIDGES Center	Rm112-425-388-9140
Transitional Studies	Rm227—425-388-9291
Tutoring Center	Rm119-425-388-9356

Shuksan Hall (SHK)

Computer Information Systems	Rm135-425-388-9243
EvCC Helpdesk/Information Tech	Rm224-425-388-9333
Math & Science Division	Rm120-425-388-9429
Open Computer Lab	Rm231

Walt Price Student Fitness Center (FIT)

Gym	Rm149-425-388-9181
Physical Education Program	425-388-9321
Trojan Athletics	425-388-9327
Weight room	Rm148-425-388-9181

Whitehorse Hall (WHI)

Bargreen's Coffee	Lower Ground Floor
Division of Arts and Learning Resr	Rm209-425-388-9501
EvCC Food Pantry	Rm290-425-388-9561

Who to Contact

Student Pin, Registration, Getting started at EvCC, General Info

Go the MyEvCC Student Potal or Contact Enrollment Services: 425-388-9219 or admissions@everettcc.edu

Canvas and eLearning

Contact eLearning: 425-388-9367 or elearning@everettcc.edu

Corporate & Continuing Education Center (CCEC)

Contact CCEC: 425-267-0150 or learn@everettcc.edu

Student Email, Computer Labs, Wireless Network

Contact IT Help Desk: 425-388-9333 or check out the Help Desk Tutorials

Campus Safety and Security

Rm307-425-388-9106

Contact the Security Office at 425-388-9990

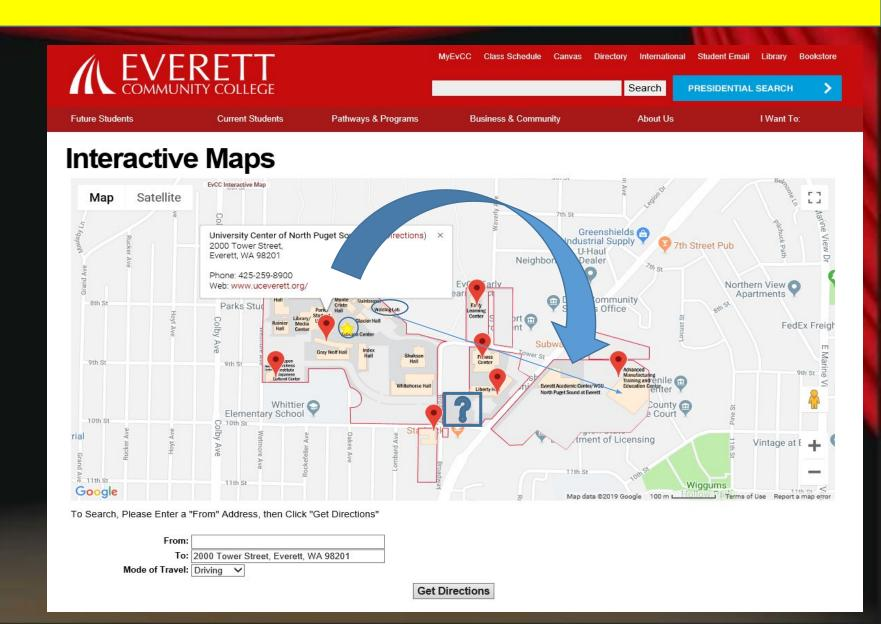
Web Site Feedback or Errors

Contact Web, Data and Development Services

OLD GOOGLE 'INTERACTIVE' MAP

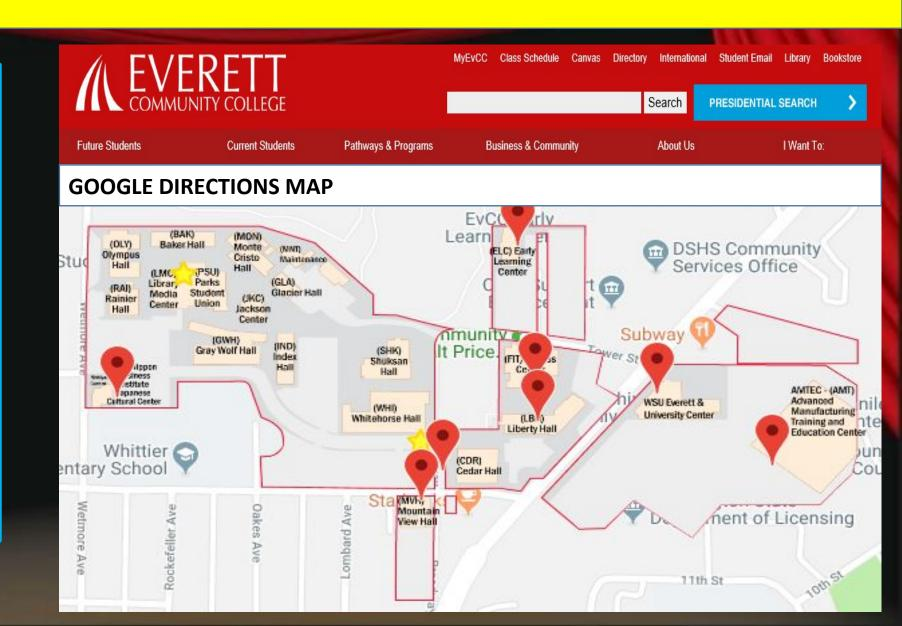
Old 'Interactive Google Map' was out of date and inaccurate:

- University Center is located at WSU
- Welding Center is now at AMTEC
- Where is Cedar Hall?
- Why is that star on Jackson Center?

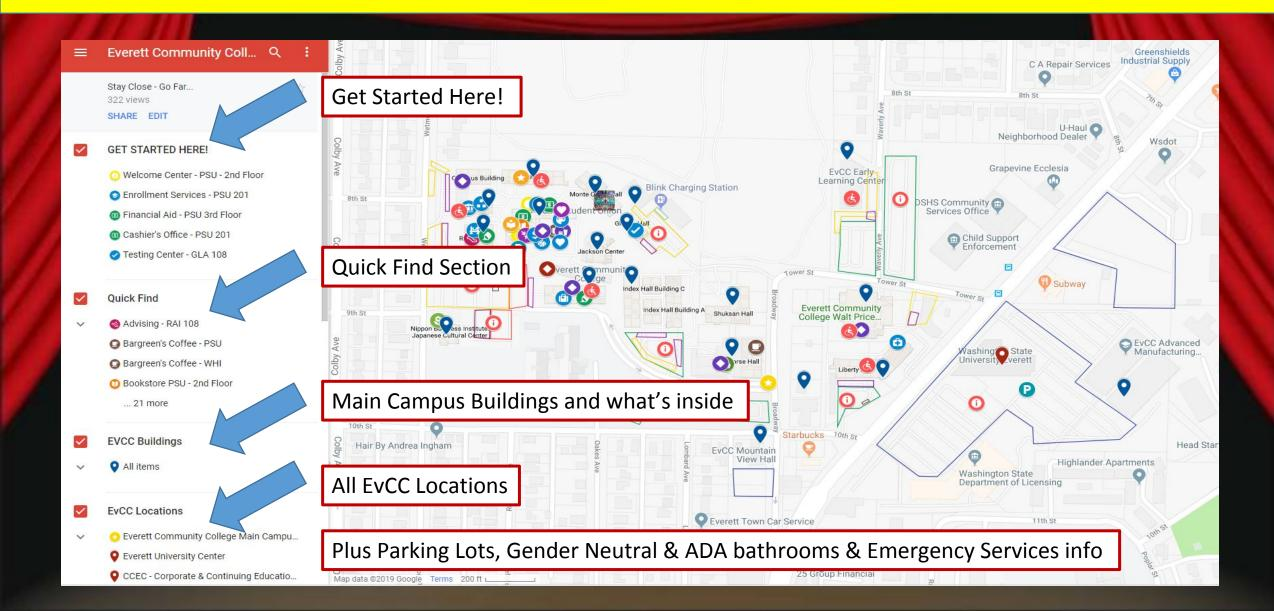


NOW UPDATED AND CURRENT!!!

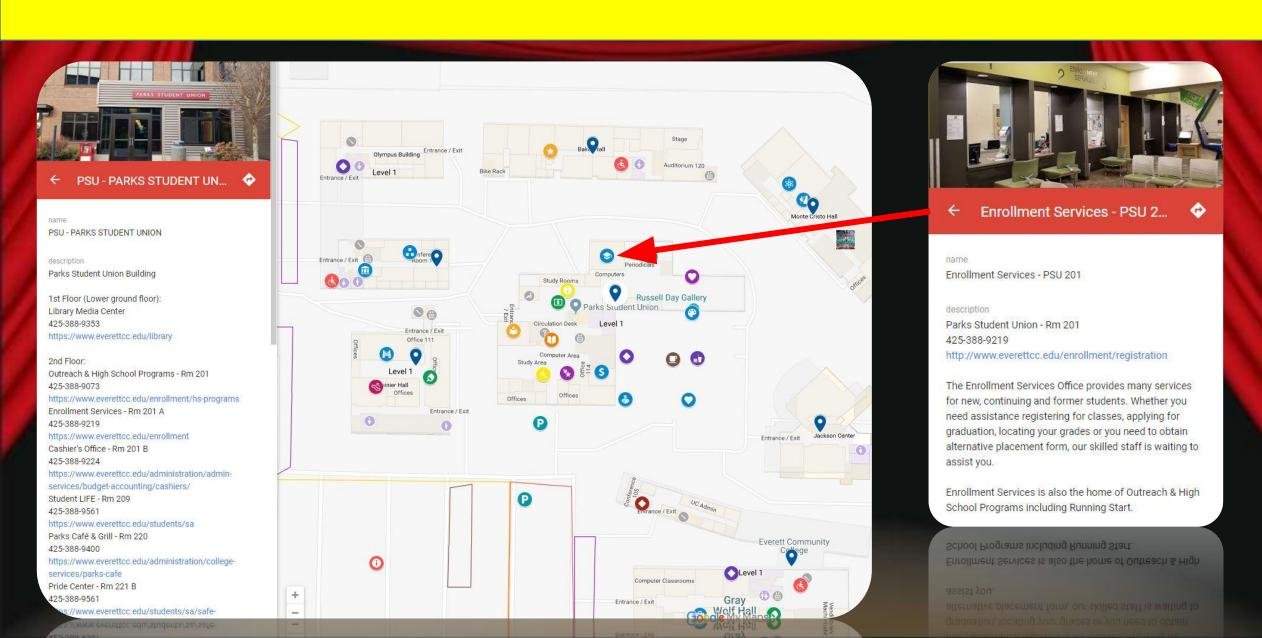
- Renamed as "Google Directions Map"
- Updated for current info
- Star for main entrance
- Star for Welcome Center
- Added Building Abbreviations
- Move pins to actual points of entry



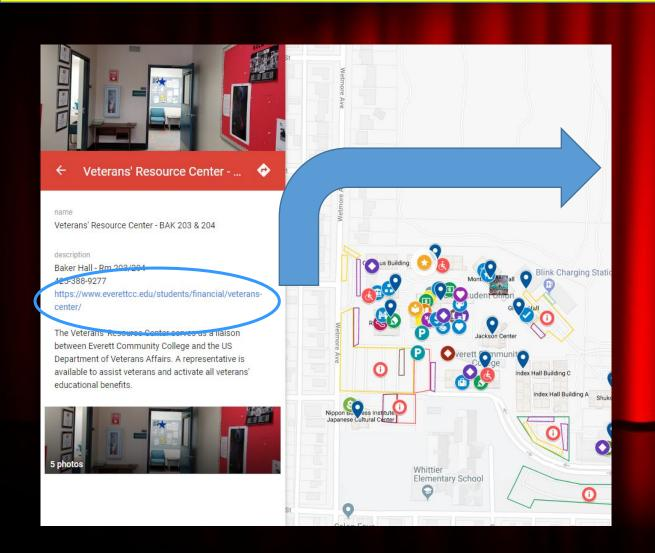
NEW GOOGLE INTERACTIVE MAP!



A CLOSER LOOK: What is in Parks?



MAP LINKED TO EVCC WEBSITE





Activating Benefits

A representative is available to assist veterans and activate all veterans' educational benefits. A complete description of the educational benefits available to veteran (and their dependents if applicable) can be obtained from the Department of Veterans Affairs website.

Please provide a certified copy of the veteran's DD-214 member 4 to the Veterans Office.

Educational benefits are also available to eligible members of the National Guard and selected reserves. A Notice of Basic Eligibility (or NOBE) needs to be requested from your unit and brought to the Veterans' Resource Center to start the application process.

Important: It is the responsibility of the veteran or dependent receiving benefits to ensure that the veteran's coordinator receives a copy of his/her class schedule each quarter. Changes in the schedule must also be reported to the coordinator. Failure to do so may result in an overpayment, which must be repaid to the government

Rooms 203 and 204 425-388-9277 voice

425-259-8278 fax

+20-209-0210 lax

veterans@everettcc.edu (email)

Arlene Cahoon

Program Manager B

425-388-9587 (voice)

acahoon@everettcc.edu (email)

Seth Peterson

Program Specialist 2

425-388-9935 (voice)

120-000-3300 (VOICE)

speterson@everettcc.edu (email)


Office Hours

Monday - Thursday 9:00 am to 4:30 pm Friday 10:00 am to 4:30 pm


On Friday May 3, 2019

Our Office will have limited staff on site

PROBLEM SIGNAGE EXAMPLES



SIGNAGE AT EDMONDS CC



WAYFINDER PROJECT

		3/1/	
			Wayfinder Sign Index
Sign#	Sign identifier	Location	
1	Parking Lot A	OLY parking lot off Wetmore Ave	
2	OLY	OLY Administration - Facing Wetmore	
3	OLY	OLY Instruction - Near parking lot A	Remove "Job Center" - now located in GWH
4	Campus Directory	OLY - Wetmore side	
5	OLY	OLY Instruction side - Facing campus	Remove "Job Center" - now located in GWH
6	Directional signs	OLY grass outside administration side	One side has library pointing in wrong direction. O
7	OLY	OLY administration - campus side	8
8	RAI	RAI in grass facing PSU	
9	RAI	RAI under bridge elevator entrance	Remove "TRIO" - now located in MON
10	RAI	RAI 1st floor entrance	Remove "TRIO" - now located in MON
11	RAI	RAI elevator building facing wetmore	
12	RAI	RAI facing wetmore	
13	Directional signs	In between OLY and RAI Wetmore side	20
14	RAI	RAI bridge second floor	Remove "TRIO" - now located in MON
15	RAI	RAI facing Parking lot B	35
16	Campus Directory	Between RAI and PSU near lot B	
17	Directional signs	Between RAI and PSU near lot B	
18	Accessible Route	PSU corner between RAI and lot B to bridge	
19	PSU	PSU bridge second floor	
20	PSU	PSU first floor outside library	
21	Campus Directory	Between BAK, OLY, PSU	20
22	Accessible Route	PSU ramp facing BAK	
23	Campus Directory	Between PSU and MON	8
24	PSU	Between PSU and GLA	Welcome center facing wrong direction on one sid
25	Directional sign	PSU facing GLA	
26	Directional sign	PSU between Security & CAFE entrance	(c)
27	Directional sign	Between LOT B, PSU, and GWH	
28	Directional sign	PSU outside Bookstore entrance & LOT B	
29	PSU - "Bookstore"	PSU entrance facing Parking Lot B	2
30	Accessible Route	BAK heading towards MON	
31	BAK	1st Floor of BAK	8
32	BAK	1st Floor of BAK	
33	BAK	On grass between BAK and PSU	Remove "BRIDGES" - now located in RAI 1st floo
34	BAK	1st Floor of BAK	50 50
35	MON	On grass between BAK and MON	Maybe add "Conference Services"?
36	MON	Custodial training 1st floor MON	
	MON	Conference Services 1str floor MON	2 2
	МОИ	Conference Services 1str floor MON	
38	MON	Custodial training 1st floor MON	







NEXT STEP - PROJECT AWARENESS

- Campus Roll Out of New Google Interactive Map on 5/20/19
 - Student 411
 - Daily Digest
 - Web Splash Page
 - Student Welcome Letters

PROJECT'S POTENTIAL

- Google interactive map influenced physical map by adding a 'START HERE' indicator
- Aligned Google Directions Map, Interactive Map and physical maps by adding building name abbreviations to physical signage and class schedule
- Took steps to improve the accuracy of the physical signage on campus
- Added indexing to physical map

NEXT STEPS – THE HANDOFF

- PDF Physical Map Changes
- Building Signage and Directory (standardize across all buildings)
- Wayfinder Change Recommendations



SUMMARY STATEMENT

How we assisted in improving the student navigation experience.

- IT updated the Google Directions map on the EvCC website.
- Created a Google Interactive map for easy identification of key departments, specifically in Laurie's department, i.e. Fin. Aid, Enrollment Services, Testing Services, etc.

SUSTAINABILITY

- Deanna will adopt the interactive map
- Handoff of the physical map and index recommendation to Pat Sisneros – timely with Index Hall coming down this summer.
- Wayfinder project has been handed back to Boyd Culver
- In the spirit of Team, we plan to gather quarterly to check in on the sustainability of the project

OUR PRODUCTION ASSISTANTS

- <u>Lisa Jones</u>: Consulted for interactive map based on previous year's project
- Pat Sisneros: Discussed campus physical signage
- <u>Pat Snowden</u>, <u>Babette Babich</u> & <u>Boyd Culver</u>: Discussed campus map, how to edit current physical map, building floor plans, wayfinders, etc.
- Will Frankhauser & Tiffany Williams: Updating old and adding new google maps
- Chuck Macklin & Robert Huss: Security considerations
- <u>Student Senate:</u> Attended a session to address their concerns with campus maps and signage
- Student Ambassadors: Gave input on physical map recommendations
- John Olson: Marketing advice

Special thanks to our mentor, <u>Stephanie Coxon!</u>

THE END

