

Building a Degree Plan in Starfish

Getting Started

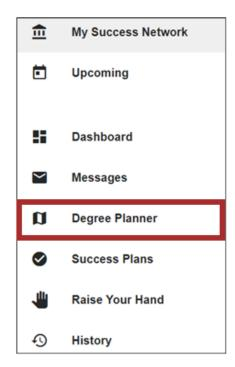
Log In

On the main page of the EvCC website, click on the Starfish link. (You can also access Starfish through some Canvas courses.)

/ EV/EDETT	MyEvCC Class Schedule Canvas Starfish Directory Studen
COMMUNITY COLLEGE	International Library Bookstore
Log into Starfish using the same username a	nd password as your Canvas login.
COMMUNITY COLLEGE	Sign In to Starfish
Welcome to Starfish!	Username
Log in with your EvCC username and password.	Password
For training and information on how to use Starfish, v Landing Page.	isit the Starfish
Don't know your username? Having trouble logging in? You ca	an look up your Login Forgot password

Click on the 3-bar menu next to *My Success Network* in the blue bar. \equiv *My Success Network*

Select Degree Planner from the menu.





Creating a Plan

Click on Create New Plan.

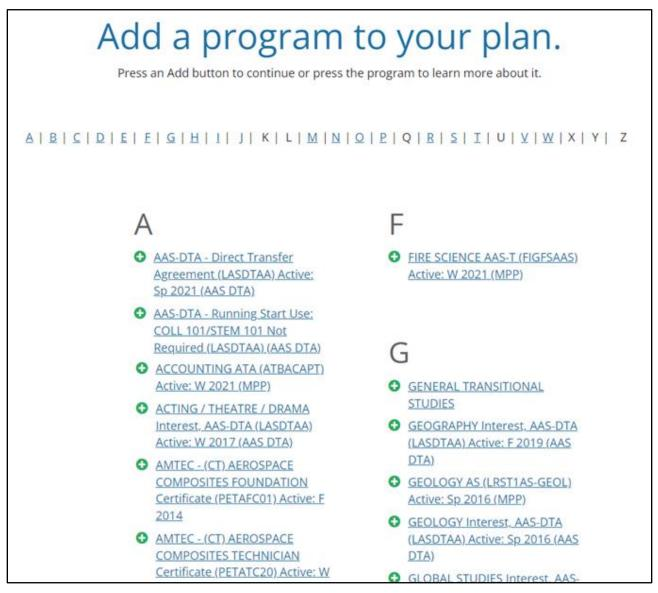
My Plans
Degree Planner is a tool to assist in the evaluation and planning of a student's academic and professional/technical goals while at Everett Community College.
The Degree Planner combines any courses that have been successfully completed at EvCC, any officially transferred-in courses from different institutions via a <u>Transfer Credit Evaluation</u> , and current enrollment records here at EvCC. The plan also takes into account placement received once the <u>Placement Form</u> is evaluated, which should be done early in the planning process.
This information is then appropriately distributed within the Degree Plan(s) you create. Completed credits, along with the anticipated future course offerings, provide a good understanding of the progress being made towards completion of the degree and/or certificate being pursued.
If you are retaking a course it is important to submit a completed <u>Course Repeat Card</u> to the Enrollment Services office so only the higher grade is included in your GPA.
** Important Note ** Degree Planner is an academic planning and tracking tool. Students must register for classes either online or via the Enrollment Services office.
+ Create New Plan
I L

If you know the title of the Degree or Certificate to add, you can type it in the Program box. If you do not, click on the **Browse** button above the Program box.

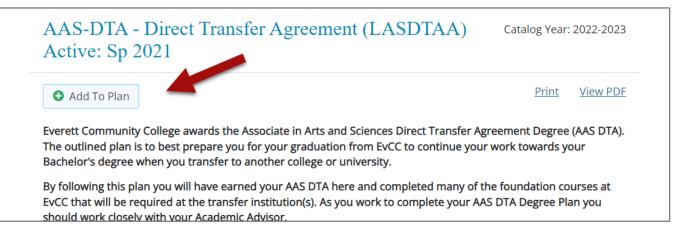
Catalog Year			
2022 - 2023	~		
Program			Browse
Start typing to ac	ld a program		
Advanced Setting	5		
	Cancel	Build My Plan	



Select the degree or certificate you want to build.



Click on Add to plan to add it to your record.





Setting Details

Degree Planner defaults to the belief that you will be taking a full-time credit load and will not take any classes during Summer quarter. To change this, or to personalize the availability and preferences for your schedule, click on **Advanced Settings**.

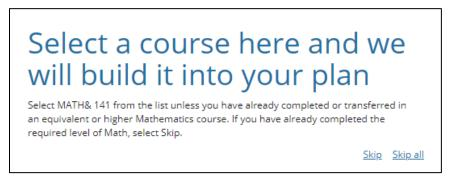
Winter 202	3		~
About how r	nany units do you w	ant to take per term?	
16			
Do you want	t to take summer cla	asses?	
🔾 Yes 🍥			
What type o	f schedule do you p	refer?	
Less time	e between classes		
Fewer data	ays with classes		
When do yo	u prefer to go to cla	ss?	
Anytime	O Afternoon		
Morning	⊖ Evening		
What days a	re you available?		
S M T	W T F S		
	Image:		
What is the	earliest class you ca	n attend?	
7 AM			~
What is the I	latest class you can	attend?	
			\sim



Choose the appropriate *Catalog Year* for when you started or will start your plan. This makes sure the right set of classes is built into your plan. Click on *Build Plan* to incorporate your preferences, current enrollment, previously completed courses at EvCC, and any/all officially transferred in courses.

Catalog Year			
2022 - 2023	~		
Program			
AAS-DTA - Direc	t Transfer Agreem	ient (LASDTAA) Active: S	p 2021 🗙
Add another prog	<u>gram</u>		
Advanced Setting	35		
	Cancel	Build Plan	

It's possible there may be a Math or English "pre-select" so that Degree Planner knows how far out to build English or Math in your plan. Once you have either selected a course or skipped this step, the plan will build as noted above.



There will be a progress bar indicates progress as Degree Planner pulls in all the information it has. Sometimes, it stalls. If this happens, simply click on **Back to Plans**, and typically the plan will have built.

E	Building your plan	
	3%	



Plan Details

Error Messages – Possibly Placement

Once the plan has been built, clicking on the **View X unmet requirement(s)** will take you unmet requirements. These can include diversity or residency requirements (which will resolve as you plan on designated diversity courses or plan specific courses that meet the total residency requirement. This error message will also include a list of the course(s) that cannot be built because no placement has been established. This may include any English or Math classes and any with these as prerequisites. **Placement is REALLY important!** Reach out to registration@everettcc.edu for information about placement.

A Your plan doesn't meet the requirements for the program you've selected. <u>View 1 unmet requirement</u>					\times
« <u>back to plans</u> My AAS - (B692) Pl		nsfer Agreement	Plan Status In Program Progress 0	Progress of 90 credits	
Courses	Schedule	Requirements	Approve	Print	More 🕶

Student Records

To view transferred in and/or completed classes (successful or not), as well your established placement, click on *More* and then *Student Records*.

val Print More 🕶 Plan History	Student Records
Student Records	Courses 0 Records
Rebuild Plan	
Delete Plan	Test Results 5 Records

The **Courses** view in **Student Records** will list all your classes - click on the course to expand it for more information, such as whether the class was passed or not, and in which Distribution Area the class is or is not being used within this plan.

MATH&141 Winter 2017 MATH&141 A	M2		S Credits
Status Completed	Grade Letter Grade: B	Instructor TBD	Flags None
Used by "Quantitative - Complete 5 credits from the Updated 10/18/2019 12 DTA approved Quantitative Skills list"			



Placement is found in the **Test Results** section of the **Student Records**. Entries can reflect different types of placement.

ACPLC-NGREA: 244 and ACPLC_NGQAS: 248 are placement based on Accuplacer scores.

WA050-050E0: 101 is an EvCC-generated placement for ENGL&101.

ENGL&_101_GPA: ENGL&_101_GPA is another type of placement, this one based on grades.

Degree Planner factors these into determine whether you have met course requirements based on placement.

The <u>EvCC Placement webpage</u> has details about the placement process.

Test Results	8 Records
+ Add Test Result	
ACPLC-NGREA: 244 03/01/2020	✔ O Updated 10/25/2022 1:21 p.m.
ACPLC-NGQAS: 248 03/01/2020	Vpdated 10/25/2022 1:21 p.m.
WA050-050E0: 101	Updated 10/25/2022 1:21 p.m.
ENGL&_101_GPA: ENGL&_10 02/08/2022	01_GPA Updated 10/25/2022 1:21 p.m.

Different Views in Degree Planner

There are three sections of the Degree Planner: **Courses**, **Schedule**, and **Requirements**. All of these are included if you print or save the plan as a PDF.

Courses View

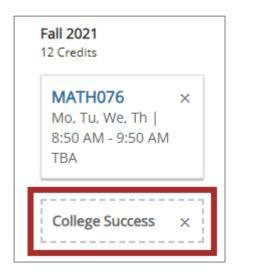
This shows the classes as drag-and-drop placeholders for the certificates and degrees. The boxes will appear in 3 different ways: solid with actual section information included, solid without any section information, and with a dotted box around the general distribution area requirements.

My AAS-DTA -	Direct Transfe	er Agre	ement (Be	692) Plan	Plan Status Program Progress	In Progress 0 of 90 credits	
Courses	Schedule	Requirem	ents		Request Approval	Print	More 🕶
+ Add Course		Z			Year 🚺 Term		Show Comments
2021-22					-		
Summer 2021 0 Credits No planned courses this term	Fall 2021 12 Credits	Winter 15 Cred		Spring 2022 15 Credits			
	CMST&230 Mo, Tu, We, Th, Fr	× ENG	L098	× ENGL&101D	×		
	TBA - TBA Online	MAT	H086	× MATH&107	×		
	COLL101 Mo, We 7:50 AM - 8:40 AM TBA	× Elect	ives	× Social Sciences	ch	ect a course to get m lange the term a cours rm drop-down or drag	se is in, use the
	MATH076 Mo, Tu, We, Th 8:50 AM - 9:50 AM TBA	×					



Selecting Courses

Within the *Courses view* and clicking on the course box(es), the options that will fulfill the requirement will appear.



Clicking on the desired subject will bring up a list of the section options for that course. Click on the course you want to add to your plan.

Add Course Choose a course that meets this requirement	νt.
College Success COLL101 2 Credits 43 offer	ings 🕂
College Success in STM STEM101 2 Credits 8 offerin	₽gs


The class options will appear for selection. A specific section can be built into the plan, or the course in general can be built into the plan. Add generally or specifically by clicking on the *Add* button. You can choose when to plan the course by selecting *Term*.

Choose a course that meets this requirement. COLLIO1 College Success 2 Credits , 73 Offerings		By selecting a section, the COLL 101 placeholder (dotted box) has been replaced by the specific section selected.
Term		
Fall 2021	~	Fall 2021
Section		12 Credits
Search section details	۹	COLL101 ×
Ex: section number or start time		Mo, Tu, We, Th, Fr TBA -
Meets 09/20/2021 - 12/03/2021		TBA
O COLL 101 LS2 College Success 0774	2 credits	Online
Days / Times / Location W 2:30 PM - 4:30 PM TBA Meets 09/20/2021 - 12/03/2021		MATH076 ×
COLL 101 LS3 College Success 0776	2 credits	Mo, Tu, We, Th 8:50 AM - 9:50 AM
Days / Times / Location MW 7:50 AM - 8:40 AM TBA Meets 09/20/2021 - 12/03/2021		ТВА
O COLL 101 LS4 College Success 0778	2 credits	Communication - Compl ×
Back Add		L



Credit-Load Warning Messages

Degree Planner is set up with the assumption that you will be attending full-time. If you plan fewer than 12 credits, an error message appears as a warning to be sure this is really the best credit load choice for you.



You will also receive a warning if you exceed the credit limit EvCC allows without permission.

- Spring 2021 25 Credits	A Students can take up to 20 credits without permission. Any more than that will require permission from either the Registrar or
A Students c	Director of Admissions.

Schedule View

Your planned schedule is presented in a grid format, with each course listed in a consistent color. Courses that are online will only be listed at the bottom, not in the grid.

	My AAS-DTA - Direct Transfer Agreement						
(B692) Pl		Program Progress 0	of 90 credits				
Courses	Schedule	Requirements		Request Approval	Print More 🕶		
Fall 2021 12 cm	Fall 2021 12 credits scheduled Reschedule my courses						
	Monday	Tuesday	Wednesday	Thursday	Friday		
8:00 AM	COLL101		COLL101				
9:00 AM	MATH076	MATH076	MATH076	MATH076			
10:00 AM							
11:00 AM							
MATH076 Mathematica	MATH076 Mathematical Literacy - MATH 076 LSA -MTWR 8:50 AM - 9:50 AM						
CMST&230 Small Group	CMST&230 Small Group Comm - CMST&230 OL -MTWRF- TBA - TBA						
COLL101 College Succe	COLL101 College Success - COLL 101 L53 -M-W 7:50 AM - 8:40 AM						



Requirements View

This indicates the courses required for the certificates and degrees, listed by Distribution Area or specific completion levels or order, as directed. This details courses planned in the different quarters to come, those that are not yet planned, and those completed either at EvCC or that have been officially transferred in. If applicable, Residency and Diversity requirements are also noted.

My AAS-D	TA - Direct Tra	insfer Agreement (B692	2) Plan	Plan Status Program Progress	In Progre 0 of 90 cr		
Courses	Schedule	Requirements		Request Approval	\searrow	Print	More 🕶
				Show All	~	By Grouping	~
AAS-DTA - Direct	: Transfer Agreement (E	3692) 2020 - 2021					
BASIC COMMUN	ICATION SKILLS - 10 CRED	ITS TOTAL					
Select courses from th	ne DTA approved Communication S	kills course list. At least 5 credits must be earned in Englisi	h Composition.				
ENGL&101: Englis	sh Composition I						
ENGL&101D English Compositi	on I	5 Credits		Planned for	Spring 2022	2	
Communication - Basic Communica	Complete 5 additional credits ations Skills list	from the DTA approved					
CMST&230 Small Group Comr	m	5 Credits		Planned for	Fall 2021		
BASIC QUANTITA	ATIVE SKILLS - 5 CREDITS T	OTAL					
Select courses from th requirements of the ti		s course list. The institution(s) you are looking to transfer to	o may require dif	ferent Quantitative Skills	courses. Be	e sure to verify t	the
Quantitative							
MATH&107		5 Credits		Planned for	Spring 2022	2	

Courses can be added in from this section, just as they were in the Courses section. Clicking on *Add Course* will bring up the options to fulfill that specific requirement. Warnings for unmet prerequisites will be noted with a yellow triangle.

Add Course Choose a course that meets this requirement.	Start typing course number or name.
Cultural Anthropology	CMST&210 Interpersonal Comm 5 Credits , 33 Offerings
ANTH&206D 5 Credits 7 offerings A Completion of ENGL& 101, or ENGL& 101D, with a C or higher.	Term Fall 2022
Public Speaking	Section Sections are not yet scheduled for this term
CMST&220 5 Credits 7 offerings	Cancel Save
Small Group Comm CMST&230 5 Credits 2 offerings	Description (H) Theory and skills relating to social, family, and work situations. Language usage, nonverbal communication, dealing with conflict, perception, and self-concept. (Formerly SPCH 100)



Viewing Comments

Comments can be posted on a plan by your advisor or other staff members. These are also included in the printed/PDF plan. If these have been made, they can be viewed by selecting **Show Comments** inside a plan.

Plan Status In Progress Program Progress 0 of 90 credits	Request Approval Print More - Year Hide Comments
Request Approval Print More 🕶	- Comments
Year Term Show Comments	X Testo's plan is looking good. We'll want to be sure to track on the English sequence, which may be a trickier thing. Betsy Stam 4/8/2021 7:11 PM

Plan Approvals

You can request approval of a plan by your advisor. Plans can be approved with an expiration date or through the end of the plan. When a plan has not yet been approved, the half-filled blue circle will appear.



To ask your advisor to approve your plan, click on **Request Approval**, type in your message, and click **Send** to notify your advisor of your request.



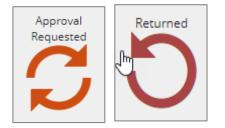
Request Approval

Enter any questions or comments you have for your advisor.

I have my first year of classes figured out. I'm going to take English in the summer to get things started. I can only take one class then, so this makes snese to me. What do you think?

Cancel Send





There will be a two-arrow icon on your *My Plans* page indicating approval has been requested.

If your plan is not approved, you will see a one-arrow icon indicating the plan has been returned.

When approved by your advisor, the half-filled blue circle then becomes a green emblem with a white checkmark, along with the assigned approval window.

My AAS - Direct Transfer Agreement (B692) Plan	Active •••• Approved Through Spring 202	
AAS - Direct Transfer Agreement (B692) Catalog Year 2	2020 0 of 90 credits completed	
Updated: Oct. 21, 2020, 8:02 AM		

To view any comments your advisor added when approving the plan, click on *View Comments*.

Degree Plan	nner		
🙂 Your p	lan has been approved through Spring 2021! <u>View Comme</u>	<u>ents</u>	
« <u>back to pla</u>	<u>ns</u>		
My A	AS - Direct Transfer	Plan Status Approved thro	ough Spring 2021
Agree	Program Progress	0 of 90 credits	
Plan	History		
	Carrie Wyatt approved the plan	10/2	1/2020 08:02
	 Your plan has been approved through Spring 2021! <u>View Comments</u> <u> * back to plans</u> My AAS - Direct Transfer Approved through Spring 2021 Program Programs O of 90 credits 		
	<u>View snapshot</u>		
Ð	Plan created	123.27	1/2020 07:47



Saving and Printing your Degree Plan Report

Plans can be printed, saved, or simply reviewed by clicking on *Print*.

Cour	ses Schedule	Requirer	ments	Approve	Print	More •
8/2020 My AAS - Direct	My AAS - Direct Transfer Agreement (B892) Plan Transfer Agreement (B692) Plan	Testo Student	A	Print		5 pages
AAS - Direct Transfe Plan Status: In Prog Catalog Year: 2020	gress Email: txstudent	Student ID: #808000000 02@students.everettcc.edu Institution: EVERETTCC				
Term Winter 2021	Course Information ENGL098 - ENGL 098 HY - Intro to College Writing Intro to College	Credits 5		Destination	Save as PDF	*
15 Credits	Writing 3668 Registration# 3668					
	Placeholder College Success - complete 1 Placeholder	2		Pages	All	*
	Electives - Complete at least 28 credits from any DTA Distribution Area list Placeholder	3				
	Electives - Complete at least 28 credits from any DTA Distribution Area Est	5		Pages per sheet	1	*
Spring 2021 15 Credits	ENGL&101 - ENGL&101 F - English Composition I English Composition I 3704 Registration# 3704	5			D (1)	
	Placeholder Communication - Complete 5 additional credits from the DTA approved Basic Communications Skills list	5		Margins	Default	*
	Placeholder Social Sciences - Complete 15 credits from the DTA approved Social Sciences list	5		Options	 Headers and for 	oters
2020-21 Total Credi	its: 30					anhian
Summer 2021 O Credits	No courses scheduled				Background gra	aphics
Fall 2021	Placeholder Humanities - Complete 15 credits from the DTA approved Humanities list	5				
15 Credits	Placeholder Lab Science - Complete 5 credits from the DTA approved NS-Lab Science list	5				
	Placeholder Natural Sciences - Complete 10 credits from the DTA approved Natural Sciences list	5				
Winter 2022	MATH092 - Elemvintermediate Alg II	5				
15 Credits	Placeholder Social Sciences - Complete 15 credits from the DTA approved Social Sciences list	5				
	Placeholder Humanities - Complete 15 credits from the DTA approved Humanities list	5				
					Dave	Canaal
s://blaise.degreeplanner	starfishsolutions.com/sfplan/print_plan/2488/	1	.5		Save	Cancel

Things to Remember

- Placement is very important. Without it, a plan may not be able to build.
- If you don't have an assigned advisor and you need plan approval, submit "Approve Plan" and the Entry Advising center will review your plan.
- If you are working toward any DTA emphasis, always be sure to run the "basic" AAS-DTA as well.
- At any time, you can have one active plan, one approved plan, and any number of other plans.
- Up to three credentials can be stacked within one plan. This is useful if you are completing a degree that includes stacked certificates. Build this by adding each plan at the beginning before you push the **Build Plan** button. Each plan is shown individually on the Requirements tab, but the courses will build out what is necessary without any duplicate courses.